PRODUCT SPECIFICATIONS See-Thru (BVSTNSC) Prodigy Designer B Vent Fireplace



INTERIOR DIMENSIONS

Front opening width: 36" Front opening height: 22-1/4" Firebox Depth: 22-1/8"

TECHNICAL INFORMATION

Max. Btu Input: 42,000 BTU/HR

Ignition System: Signature Command™ System Gas Type: Natural (LP Conversion Kit Available)

Flue Type: B Vent Vent Size: 6" B Vent

Clearance to Flue: Specified by B Vent Manufacturer

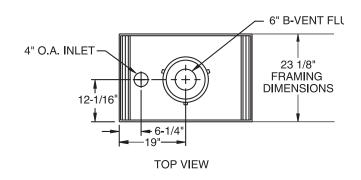
Clearance to Fireplace: 0" **CSA Design Certified**

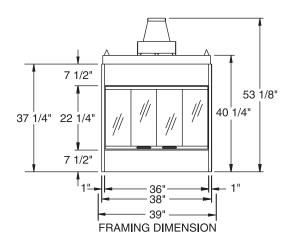
OPTIONAL ACCESSORIES

Firebrick

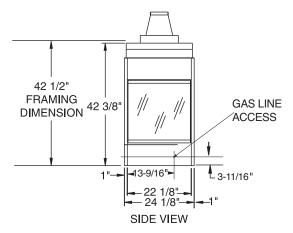
Outside Combustion Air Kit: 6AK

Ambient Technologies™ Remote Controls and Thermostats





FRONT VIEW



Framing dimensions in illustrations accommodate 1/2" finishing material.







